

CO₂ sensitivity of Southern Ocean phytoplankton

Philippe D. Tortell, ^{1,2} Christopher D. Payne, ¹ Yingyu Li, ¹ Scarlett Trimborn, ³ Björn Rost, ³ Walker O. Smith, ⁴ Christina Riesselman, ⁵ Robert B. Dunbar, ⁵ Pete Sedwick, ⁶ and Giacomo R. DiTullio⁷

Received 6 November 2007; revised 4 December 2007; accepted 9 January 2008; published 20 February 2008.

[1] The Southern Ocean exerts a strong impact on marine biogeochemical cycles and global air-sea CO2 fluxes. Over the coming century, large increases in surface ocean CO2 levels, combined with increased upper water column temperatures and stratification, are expected to diminish Southern Ocean CO2 uptake. These effects could be significantly modulated by concomitant CO2-dependent changes in the region's biological carbon pump. Here we show that CO₂ concentrations affect the physiology, growth and species composition of phytoplankton assemblages in the Ross Sea, Antarctica. Field results from in situ sampling and ship-board incubation experiments demonstrate that inorganic carbon uptake, steady-state productivity and diatom species composition are sensitive to CO₂ concentrations ranging from 100 to 800 ppm. Elevated CO2 led to a measurable increase in phytoplankton productivity, promoting the growth of larger chain-forming diatoms. Our results suggest that CO₂ concentrations can influence biological carbon cycling in the Southern Ocean, thereby creating potential climate feedbacks. Citation: Tortell, P. D., C. D. Payne, Y. Li, S. Trimborn, B. Rost, W. O. Smith, C. Riesselman, R. B. Dunbar, P. Sedwick, and G. R. DiTullio (2008), CO₂ sensitivity of Southern Ocean phytoplankton, Geophys. Res. Lett., 35, L04605, doi:10.1029/2007GL032583.

1. Introduction

[2] The Southern Ocean regulates atmospheric CO₂ concentrations over glacial-interglacial cycles [Sigman and Boyle, 2000] and contributes disproportionately to the oceanic sequestration of anthropogenic CO₂ [Caldeira and Duffy, 2000]. The availability of iron and light are believed to exert primary controls on Southern Ocean productivity and biological carbon uptake [Boyd, 2002]. In contrast, CO₂ has not been considered as a potentially important factor affecting phytoplankton growth and community composition in this region. Recent field studies have demonstrated

¹Department of Earth and Ocean Sciences, University of British Columbia, Vancouver, British Columbia, Canada.

Copyright 2008 by the American Geophysical Union. 0094-8276/08/2007GL032583\$05.00

CO₂ effects on phytoplankton in several oceanic regimes [Hein and SandJensen, 1997; Riebesell et al., 2000; Tortell et al., 2002], yet the extent to which the results apply to high latitude regions is unknown. The near freezing temperatures of Antarctic seawater significantly increase CO2 solubility, yielding equilibrium CO₂ concentrations more than two-fold higher than those of tropical waters. Southern Ocean carbon isotope data have been interpreted as evidence of CO₂-dependent photosynthesis [Rau et al., 1989], and laboratory experiments suggest that CO2 diffusion can limit the growth rates of large Antarctic diatoms [Riebesell et al., 1993]. Recent work has demonstrated, however, that at least some Southern Ocean phytoplankton possess cellular carbon concentrating mechanisms and can utilize the abundant HCO₃⁻ ion as an inorganic carbon (C_i) source [Cassar et al., 2004]. The extent to which CO2 concentrations can regulate C uptake, growth and species composition of Antarctic phytoplankton assemblages has thus far not been examined. To address these questions, we examined the CO₂-sensitivity of phytoplankton populations in the Ross Sea, one of the most productive regions in the Southern Ocean [Arrigo et al., 1998].

2. Methods

[3] Sampling and experiments were conducted in the Ross Sea polynya during the Austral summer (December 2005-January 2006), and Austral spring (November-December 2006). Surface water samples (5 m) were collected at 35 stations to examine the physiological mechanisms of inorganic C utilization by in situ phytoplankton assemblages. Phytoplankton were concentrated by gravity filtration onto 2.0 μ m pore size filters, and the fraction of cellular HCO₃ and CO₂ uptake was measured in concentrated phytoplankton samples using isotope disequilibrium experiments at a pH of 8.5 and temperature of 2.0°C [Martin and Tortell, 2006]. For a subset of samples (11stations), chlorophyll a-normalized maximum C uptake rates (V_{max}) were determined by measuring 10 min 14 C uptake over a range of external C concentrations, and fitting data to a Michaelis-Menten hyperbolic equation. For these experiments, phytoplankton were concentrated in a C-free buffer (pH 8.0 seawater buffer sparged with CO₂-free air), and ¹⁴C uptake rates measured across a range of test DIC concentrations. The maximum uptake rates (V_{max}) derived from this analysis provide an estimate of the total physiological capacity of phytoplankton for inorganic C uptake under substrate saturating conditions, and are not necessarily related to steady-state C fixation rates.

[4] In addition to our in situ sampling, we also conducted CO_2 manipulation experiments with phytoplankton collected at 3 different Ross Sea locations. For these incubations, we

L04605 1 of 5

²Department of Botany, University of British Columbia, Vancouver, British Columbia, Canada.

³Alfred Wegener Institute for Polar and Marine Research, Bremerhaven, Germany.

⁴Virginia Institute of Marine Sciences, Gloucester Point, Virginia, USA.
⁵Geological and Environmental Sciences, Stanford University, Stanford, California, USA.

⁶Bermuda Institute of Ocean Sciences, Inc., St. George's, Bermuda.
⁷Hollings Marine Laboratory, University of Charleston, Charleston, South Carolina, USA.

used a semi-continuous batch-culture technique [Tortell et al., 2002], where sample bottles were periodically diluted with 0.2 μ m filtered seawater to prolong exponential phytoplankton growth. For all experiments, triplicate incubations bottles were bubbled with commercially prepared air standards containing 100, 380, or 800 ppm CO₂, and amended with 1 nM Fe (as FeCl₃) to promote phytoplankton growth. No additional macronutrients were added to the incubation bottles. Of the three experiments, two were conducted in a deck-board flowing seawater tank with temperatures close to in situ values (0 \pm 1 °C), and light intensity reduced to $\sim 30\%$ of surface irradiance levels with two layers of neutral density screening. Due to very cold air temperatures at the beginning of the spring cruise (November 2006), one incubation experiment was run in a temperature controlled growth chamber (0 °C), with a constant blue light irradiance of 165 μ mol quanta m⁻² s⁻¹. Incubation experiments lasted between 10 and 18 days depending upon logistical constraints.

[5] For all incubation experiments, steady-state phytoplankton growth rates (d⁻¹) were determined from linear regressions of the natural logarithm of chlorophyll a concentrations against time. Chlorophyll a concentrations were measured following standard JGOFS procedures (http:// usjgofs.whoi.edu/protocols_rpt_19.html). At the end of each incubation experiment, samples were removed for the determination of net primary productivity using 24 h ¹⁴C incubations following standard JGOFS protocols. Additional isotope disequilibrium experiments were also conducted (as described above) on the final day of incubations to examine CO₂ effects on total inorganic carbon uptake rates and the relative utilization of HCO₃. Phytoplankton taxonomic composition was analyzed by microscopic examination of gluteraldehyde-preserved samples collected periodically during the incubations, using transmitted light microscopy to identify individual species and epifluoresence microscopy for quantitative cell counts.

3. Results and Discussion

- [6] Spring phytoplankton assemblages in the Ross Sea polynya were dominated by monospecific blooms of the prymnesiophyte alga *Phaeocystis antarctica*, while summer assemblages contained a more diverse mixture of *P. antarctica* and various diatom species. Carbon uptake experiments conducted with both spring and summer assemblages demonstrated that all phytoplankton had a high capacity for direct HCO_3^- transport. On average, HCO_3^- transport accounted for 83 (\pm 7) % of total C uptake by phytoplankton, and there were no statistically significant differences between diatom and *Phaeocystis* dominated assemblages. Our results thus suggest the widespread occurrence of cellular carbon concentrating mechanisms in Ross Sea phytoplankton.
- [7] Over the range of ambient PCO_2 encountered during our surveys (120–410 ppm), we found a strong inverse relationship between maximum (i.e. substrate-saturated) C uptake rates (V_{max}) and surface water PCO_2 ($r^2 = 0.68$, p = 0.002), indicating that phytoplankton upregulate inorganic carbon transport systems in response to decreased surface water CO_2 concentrations. The apparent CO_2 -dependent regulation of V_{max} cannot

- simply be explained by the co-variation between PCO₂ and Fe or light availability across our survey stations. At the stations we sampled for V_{max} determinations, mixed layer depths (calculated as the minimum depth where density exceeded surface values by 0.02 kg m⁻³) averaged 85 ± 15 m and were not correlated to surface water PCO_2 ($r^2 = 0.05$, p = 0.52, n = 11). Similarly, surface water dissolved Fe concentrations (mean 0.07 ± 0.02 nmol L⁻¹) were not correlated to PCO_2 ($r^2 = 0.01$, p = 0.38, n = 45). Low Fe concentrations were likely limiting to phytoplankton across much of our survey area as indicated by low photosynthetic efficiency (F_v/F_m values of 0.05 to 0.35), and ship-board bioassay experiments. Overall, our survey results indicate that CO₂ availability modulates phytoplankton C uptake under conditions of significant vertical mixing and Fe stress in the Ross Sea.
- [8] Our incubation experiments provided further compelling evidence for a specific CO₂ effect on C uptake by Ross Sea phytoplankton. For three independent experiments, short-term maximum C uptake capacity increased significantly under low CO₂ conditions, by a factor of \sim 2-fold relative to the highest CO₂ treatment (Figure 1). Since all incubation bottles experienced a similar light, Fe and macronutrient regime, we can attribute the observed treatment effects specifically to the experimental CO₂ manipulations. Given the resource costs associated with carbon concentrating mechanisms [Raven and Johnston, 1991], this CO₂-dependent regulation of cellular C transport has important implications for the growth and net productivity of Ross Sea phytoplankton. To address this, we measured ¹⁴Cbased net primary productivity (24 h) and chlorophyll abased growth rates in sub-samples from our CO₂ incubation experiments. For the Phaeocystis-dominated springtime phytoplankton assemblages, there was a statistically significant increase in ¹⁴C fixation between 100 and 380 ppm CO_2 (t-test, p < 0.05), but no further effects observed at 800 ppm CO₂ (Figure 2, top). Steady-state growth rates for these assemblages showed a parallel increase from 100 to 380 ppm CO₂, although this increase was not statistically significant due to variability among replicates. For the diatom-dominated summer phytoplankton assemblages, net ¹⁴C fixation increased monotonically with increasing PCO₂ (Figure 2, bottom), and a regression of net ¹⁴C productivity vs. PCO2 was statistically significant at the 0.05 level. The response of chlorophyll a-specific diatom growth rates was generally consistent with that observed in ¹⁴C, although only the increase in growth rates between 380 and 800 ppm CO_2 was statistically significant (p < 0.05. We interpret the CO₂-dependent increase in net C fixation and growth rates as a result of lowered energetic costs of C assimilation under high CO₂ conditions where cells downregulate inorganic carbon transport (Figure 1).
- [9] The magnitude of the CO₂-dependent growth and productivity effects we observed for Ross Sea phytoplankton ($\sim 10-20\%$) is consistent with results reported in other oceanic regions [Hein and SandJensen, 1997], yet significantly smaller than that observed in Fe bioassay experiments [Coale et al., 2003]. Our measurements may, however, considerably underestimate the true response of net C fixation to increasing CO₂ levels as they do not account for the production of dissolved organic carbon (DOC). Previous studies have shown that DOC production

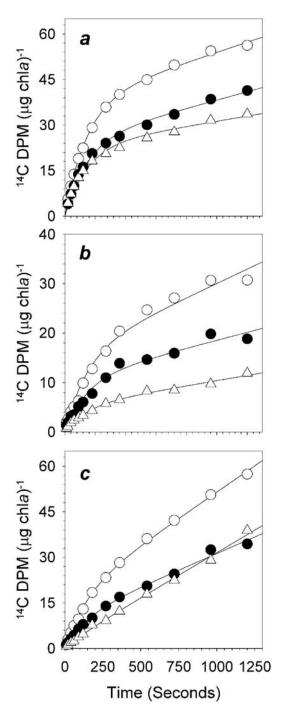


Figure 1. Effects of PCO_2 manipulations on carbon uptake by Ross Sea phytoplankton assemblages. (a) Results of an experiment conducted in January 2006. (b, c) The results of two experiments conducted in November–December, 2006. Open circles, 100 ppm CO_2 ; closed circles, 380 ppm CO_2 ; triangles, 800 ppm CO_2 . The amount of curvature in the time-course reflects the fraction of HCO_3^- utilization, while the final slope is proportional to total C uptake rates. The relative fraction of HCO_3^- utilization is 0.87, 0.9, and 0.95 for the data in Figures 1a, 1b, and 1c, respectively, with no statistically significant differences among the CO_2 treatments.

can be as high as 20% of net C fixation in the Ross Sea [Hansell and Carlson, 1998], and recent work suggests that elevated CO₂ can increase dissolved organic carbon release by phytoplankton [Engel et al., 2004]. This effect, if present in the Ross Sea assemblages, would act to increase the magnitude of CO₂-stimulated carbon fixation.

[10] Comparison of the CO₂ responses of spring and summer Ross Sea phytoplankton assemblages suggests some differences between diatom and *Phaeocystis*-dominated communities. Whereas all phytoplankton assemblages showed evidence of decreased net C fixation under low *P*CO₂ conditions, only the diatom-dominated summer assemblages showed a clear increase in both growth rates and net C fixation under the highest *P*CO₂ treatment (Figure 2, bottom). Beyond these broad taxonomic differences, microscopic examination of samples from the incubation experiments also revealed significant CO₂-dependent

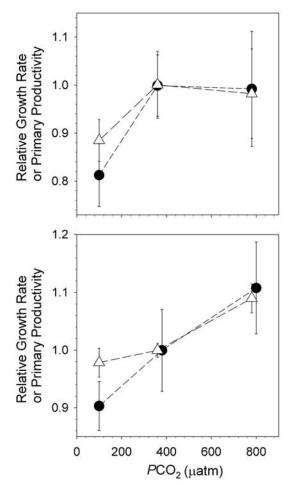
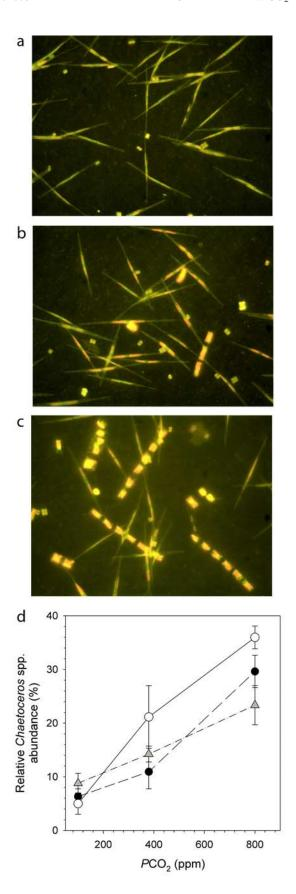


Figure 2. Effects of PCO_2 manipulations on phytoplankton growth rates and net primary productivity. (top) Data from an incubation conducted during the spring growth season (November–December, 2006). (bottom) Data from the summer (January 2006). Closed circles, net primary productivity; triangles, steady-state growth rates. Error bars represent standard errors of mean values (n = 3). 14 C uptake was measured for 24 hours on the final day of incubation experiments, while phytoplankton growth rates (rate of chlorophyll a increase with time) were measured continually throughout the experiments.



shifts in diatom species composition. In the summer experiments, where diatoms dominated the phytoplankton community over much of the Ross Sea, the relative abundance of the small pennate diatom Pseudo-nitzschia subcurvata decreased dramatically in the high CO₂ treatment, being replaced primarily by the larger chain-forming centric diatom Chaetoceros spp. (subgenus Hyalochaetae) (Figures 3a, 3b, and 3c). A similar CO₂-dependent increase in Chaetoceros abundance was also observed in the spring experiments despite the overwhelming dominance (> 90%) of Phaeocystis in the phytoplankton community (Figure 3d). This CO₂-dependent species shift may be explained by the effects of PCO₂ on the expression of inorganic carbon uptake by the phytoplankton assemblages. Larger chainforming Chaetoceros species may be at a competitive disadvantage for C uptake under low CO₂ conditions which induce an upregulation of cellular C transport (Figure 1), and favor small cells such as Pseudo-nitzschia with high surface area to volume ratios.

4. Implications

[11] The CO₂-dependent regulation of phytoplankton physiology, productivity and species assemblage composition has important biogeochemical implications. While iron supply exerts proximate control on primary productivity over large parts of the Southern Ocean [Boyd et al., 2000], other variables such as light and silicic acid concentrations interact with iron to determine the relative growth rates and ultimate species composition of phytoplankton assemblages over the annual cycle [Boyd, 2002]. Our results show that CO₂ can also have a significant effect in controlling phytoplankton processes in the Southern Ocean. In regions subject to natural iron fertilization (through upwelling of deep waters [Coale et al., 2005], aeolian input [Cassar et al., 2007], island effects [Blain et al., 2007], or melting sea ice [Sedwick and DiTullio, 1997]), increased CO2 levels may promote an observable increase in phytoplankton productivity, specifically stimulating diatom-dominated assemblages and promoting a shift towards larger chainforming species (Figure 3)]. Such diatom species, and in particular the chain forming Chaetoceros spp., are prolific bloom formers with a very high capacity for organic carbon export to the sediments [Stickley et al., 2005]. Potential CO₂-dependent productivity increases and algal species shifts could thus act to increase the efficiency of the biological pump, enhancing Southern Ocean CO2 uptake and contributing to a negative feedback on increased atmospheric CO₂. This feedback could be further amplified by predicted increases in surface water stratification [Sarmiento et al., 1998] and Fe supply resulting from the

Figure 3. Effects of CO₂ manipulations on the species composition of Ross Sea phytoplankton assemblages. Epifluoresence microscope photographs of summer phytoplankton assemblages cultured with (a) 100 ppm CO₂, (b) 380 ppm CO₂, or (c) 800 ppm CO₂. (d) The relative abundance of *Chaetoceros* in all three incubations (including spring and summer). Percent abundances are relative to total diatom counts.

melting of sea ice and glaciers [Sedwick and DiTullio, 1997] over the coming century.

[12] Our results also bear relevance to the interpretation of paleoceanographic records of Southern Ocean biogeochemistry. To the extent that we can extrapolate our bottle incubation experiments to the open ocean, we suggest that the low CO₂ concentrations of the glacial Southern Ocean may have restricted the growth of larger, chain-forming diatoms despite higher iron inputs, instead favoring smaller, more weakly silicified taxa that are seldom preserved in the sediments. This effect could lead to the apparent decrease in total opal fluxes that has been reported for some glacial Antarctic sediments [Mortlock et al., 1991; De La Rocha et al., 1998]. Many authors have suggested that changes in Southern Ocean phytoplankton productivity could explain part of the observed glacial atmospheric CO₂ drawdown [Sigman and Boyle, 2000]. Our work is the first, however, to provide direct evidence that CO₂ concentrations can, in turn, affect phytoplankton physiology and community structure in this region. Future field and modeling studies should consider CO₂ variability when attempting to understand the potential response of Southern Ocean phytoplankton to past and future global change.

[13] Acknowledgments. This work was supported by the US National Science Foundation, Office of Polar Programs, and funding from the Natural Sciences and Engineering Research Council of Canada (PDT). We thank the Captain and crew of the RVIB Nathanial B. Palmer for logistical assistance, and David Hutchins, Mak Saito, and Celine Gueguen for help during the execution of field experiments. Philip Boyd and Maria Maldonado provided helpful comments on the manuscript.

References

- Arrigo, K. R., D. Worthen, A. Schnell, and M. P. Lizotte (1998), Primary production in Southern Ocean waters, *J. Geophys. Res.*, 103(C8), 15,587–15,600.
- Blain, S., et al. (2007), Effect of natural iron fertilization on carbon sequestration in the Southern Ocean, *Nature*, 446(7139), 1070–1071.
- Boyd, P. W. (2002), Environmental factors controlling phytoplankton processes in the Southern Ocean, *J. Phycol.*, 38(5), 844–861.
- Boyd, P. W., et al. (2000), A mesoscale phytoplankton bloom in the polar Southern Ocean stimulated by iron fertilization, *Nature*, 407(6805), 695–702.
- Caldeira, K., and P. B. Duffy (2000), The role of the Southern Ocean in uptake and storage of anthropogenic carbon dioxide, *Science*, 287(5453), 620–622.
- Cassar, N., E. A. Laws, R. R. Bidigare, and B. N. Popp (2004), Bicarbonate uptake by Southern Ocean phytoplankton, *Global Biogeochem. Cycles*, *18*, GB2003, doi:10.1029/2003GB002116.
- Cassar, N., et al. (2007), The Southern Ocean biological response to aeolian iron deposition, *Science*, 317(5841), 1067–1070.

- Coale, K. H., et al. (2003), Phytoplankton growth and biological response to iron and zinc addition in the Ross Sea and Antarctic Circumpolar Current along 170 degrees W, *Deep Sea Res.*, *Part II*, 50(3–4), 635–653.
- Coale, K. H., et al. (2005), The distribution and behavior of dissolved and particulate iron and zinc in the Ross Sea and Antarctic circumpolar current along 170 degrees W, *Deep Sea Res.*, *Part I*, 52(2), 295–318.
- De La Rocha, C. L., et al. (1998), Silicon-isotope composition of diatoms as an indicator of past oceanic change, *Nature*, 395(6703), 680–683.
- Engel, A., et al. (2004), Transparent exopolymer particles and dissolved organic carbon production by *Emiliania huxleyi* exposed to different CO₂ concentrations: A mesocosm experiment, *Aquat. Microb. Ecol.*, 34(1), 93–104
- Hansell, D. A., and C. A. Carlson (1998), Net community production of dissolved organic carbon, *Global Biogeochem. Cycles*, 12(3), 443–453.
 Hein, M., and K. SandJensen (1997), CO₂ increases oceanic primary production, *Nature*, 388(6642), 526–527.
- Martin, C. L., and P. D. Tortell (2006), Bicarbonate transport and extracellular carbonic anhydrase activity in Bering Sea phytoplankton assemblages: Results from isotope disequilibrium experiments, *Limnol. Oceanogr.*, 51(5), 2111–2121.
- Mortlock, R. A., et al. (1991), Evidence for lower productivity in the Antarctic during the last glaciation, *Nature*, 351(6323), 220–223.
- Rau, G. H., et al. (1989), Latitudinal variations in plankton delta-C-13: Implications for CO₂ and productivity in past oceans, *Nature*, 341(6242), 516-518.
- Raven, J. A., and A. M. Johnston (1991), Mechanisms of inorganic-carbon acquisition in marine phytoplankton and their implications for the use of other resources, *Limnol. Oceanogr.*, 36(8), 1701–1714.
- Riebesell, U., et al. (1993), Carbon-dioxide limitation of marine-phytoplankton growth-rates, *Nature*, *361*(6409), 249–251.
- Riebesell, U., et al. (2000), Reduced calcification of marine plankton in response to increased atmospheric CO₂, *Nature*, 407(6802), 364–367.
- Sarmiento, J. L., et al. (1998), Simulated response of the ocean carbon cycle to anthropogenic climate warming, *Nature*, 393(6682), 245–249.
- Sedwick, P. N., and G. R. DiTullio (1997), Regulation of algal blooms in Antarctic shelf waters by the release of iron from melting sea ice, *Geophys. Res. Lett.*, 24(20), 2515–2518.
- Sigman, D. M., and E. A. Boyle (2000), Glacial/interglacial variations in atmospheric carbon dioxide, *Nature*, 407(6806), 859–869.
- Stickley, C. E., et al. (2005), Deglacial ocean and climate seasonality in laminated diatom sediments, Mac.Robertson Shelf, Antarctica, *Palaeogeogr. Palaeoclimatol. Palaeoecol.*, 227(4), 290–310.
- Tortell, P. D., et al. (2002), CO₂ effects on taxonomic composition and nutrient utilization in an Equatorial Pacific phytoplankton assemblage, *Mar. Ecol. Prog. Ser.*, 236, 37–43.
- G. R. DiTullio, Hollings Marine Laboratory, University of Charleston, Charleston, SC 29412, USA.
- R. B. Dunbar and C. Riesselman, Geological and Environmental Sciences, Stanford University, Stanford, CA 94305-2115, USA.
- Y. Li, C. D. Payne, and P. D. Tortell, Department of Earth and Ocean Sciences, University of British Columbia, 6270 University Boulevard, Vancouver, B.C., Canada V6T 1Z4. (ptortell@eos.ubc.ca)
- B. Rost and S. Trimborn, Alfred Wegener Institute for Polar and Marine Research, Am Handelshafen 12, D-27515 Bremerhaven, Germany.
- P. Sedwick, Bermuda Institute of Ocean Sciences, Inc., St. George's GE 01. Bermuda.
- W. O. Smith, Virginia Institute of Marine Sciences, Gloucester Point, VA 23062, USA.